







QC2203 Stadium Light

(Regular/Dimmable/DALI)

Features

⇒ Efficacy: Up to 150 lm/w.

⇒ **LED Chip:** SMD3030 | SMD5050, SDCM<5.

⇒ **Laser Locator:** precise positioning the lighting area.

⇒ **Beam Angle:** 15°|30°|45°|60° PC lens.

 \Rightarrow **IP Rating:** IP65.

⇒ **Installation:** Bracket.

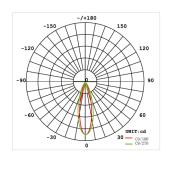
⇒ Certifications: CE, RoHS.

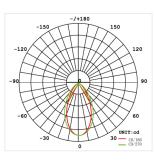
⇒ Warranty: 7 years .

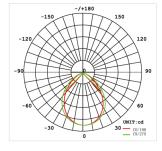
Application

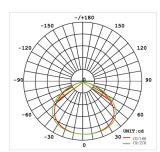
By providing superior high output and high efficiency, KML QC2203 Stadium light series is the ideal solution for outdoor sports lighting such as municipal, school and semiprofessional outdoor sports lighting. Dynamic thermal management design maximizes heat dissipation and significantly improves the life of luminaires. Built-in surge suppression adds an extra layer of protection to the luminaire driver. Versatile mounting bracket for hassle-free installation.

Photometry









Product Data

Model No.	Power	Input Voltage	Efficacy	CRI	@5000К
QC2203-500	500W	100-277VAC	150 lm/w	Ra≥70	75,000 lm
QC2203-800	800W	100-277VAC	150 lm/w	Ra≥70	120,000 lm
QC2203-1000	1000W	100-277VAC	150 lm/w	Ra≥70	150,000 lm
QC2203-1200	1200W	100-277VAC	150 lm/w	Ra≥70	180,000 lm
QC2203-1500	1500W	100-277VAC	150 lm/w	Ra≥70	225,000 lm
QC2203-2000	2000W	100-277VAC	150 lm/w	Ra≥70	300,000 lm

Specification

Operating Temperature	-30°C to +50°C		
Smart Control Options	1-10V dimming / DALI dimming		
Housing Material	Aluminum, PC		
Housing Color	Black		
Mounting Options	Bracket		

ErP Technical Specification

Efficiency In	>90%		
Power Factor	PF>0.90		
Energy Efficiency Class	D		
Standard Deviation of Color Matching	<5		
Starting Time	<0.2S		
Warm-up Time to 60%	<0.5\$		
Lumen Maintenance at e.o.l.	>70%		
Lifetime	L70/B10@100,000hours		

Mounting & Accessories



UGR Reflector

Black

 ${\it Effectively change the direction of light irradiation, reduce light pollution and waste.}$



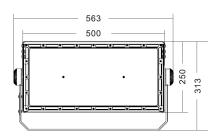
Laser Locator

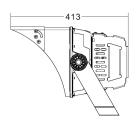
optional installation.

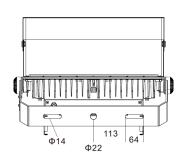
It is conducive to the accurate positioning and installation of lamps and lanterns.

Dimension (unit: mm)

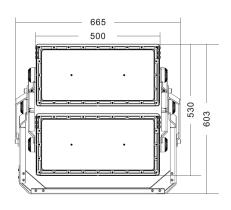


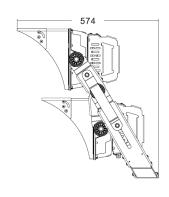


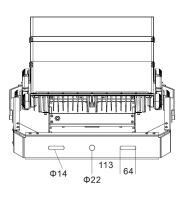




QC2203-800|QC2203-1000

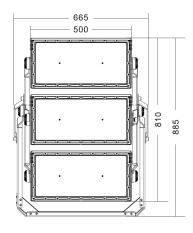


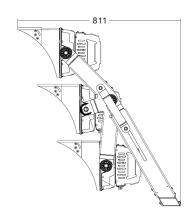




Dimension (unit: mm)

QC2203-1200|QC2203-1500







QC2203-2000

